

www.watchyourpower.org

# Summary Analysis - March 2017

Electricity Supply Monitoring Initiative (ESMI) is a program being implemented by Prayas (Energy Group). It aims to improve transparency and provide evidence based feedback about the quality of electricity supply. Under ESMI, specially designed, mobile data enabled monitors are being deployed at each location and supply quality data is published daily at <u>watchyourpower.org</u>. ESMI was selected as a finalist for Google Impact Challenge, India, 2013, given to NGOs using technology for social impact. It was launched in March 2015 and currently covers over 55 districts across India.

This report presents a summary analysis of supply quality data from 203 locations (50 Rural and 153 Urban) for March 2017. This analysis covers three main parameters of supply quality: i) no supply hours, ii) number of interruptions, and, iii) evening hours of supply. The analysis is carried out for mega cities, other cities and rural areas. See notes at the end for more details and explanation.

## In March 2017

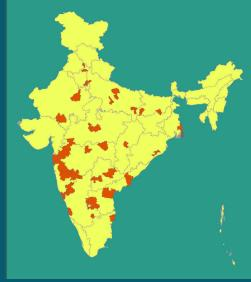


ESMI locations experienced outages for more than 15 hours 24%

ESMI locations experienced more than 30 interruptions each greater than 15 min

17%

ESMI locations experienced average 30 min of outage during evening hours

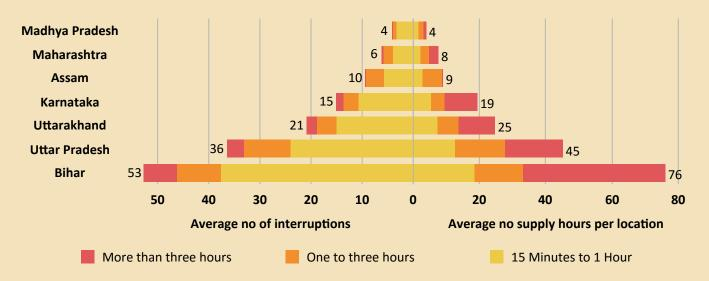


Map showing current ESMI expanse at district level

	Average number of interurptions per location			
Megacity	ESMI locations	Short - 15 Minutes to 1 Hour	Long - 1 hour and more	Average no supply hours per location
Chandigarh	5	1	1	1
Jaipur	5	3	1	2
Chennai	4	2	2	3
Pune	7	2	1	4
Hyderabad	8	5	1	4
Delhi	5	2	1	5
Nagpur	4	2	2	9
Kanpur	7	9	2	10
Bengaluru	8	10	3	10
				ID: AVGMC170

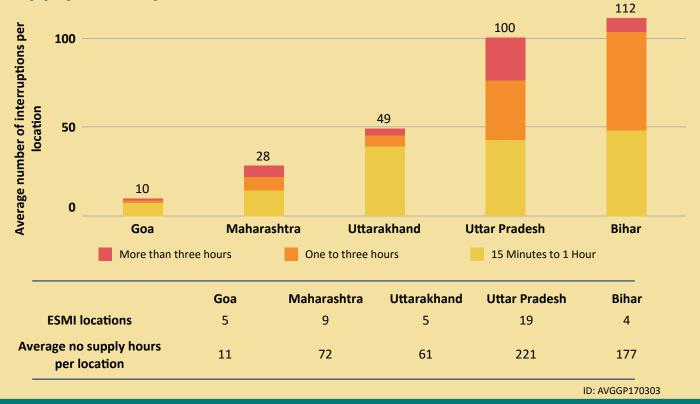
## Supply Quality in Mega Cities - March 2017

Supply Quality in Other Cities - March 2017

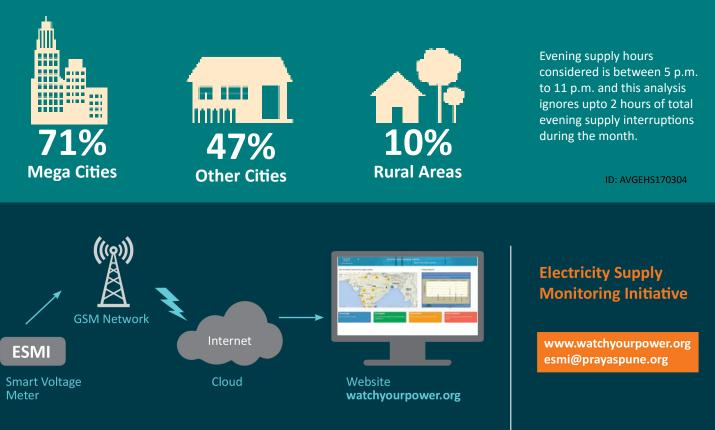


State	Towns covered	ESMI locations
Madhya Pradesh	2	4
Maharashtra	11	22
Assam	1	10
Karnataka	3	11
Uttarakhand	4	7
Uttar Pradesh	10	22
Bihar	3	5

### **Supply Quality in Rural Areas - March 2017**



# **ESMI Locations Receiving Entire Six Hours Of Evening Supply**



#### Notes:

- Analysis in this report covers locations with more than 90% data availability during the month
- Urban locations are State Capitals, District Headquarters and Other Municipal Areas.
- Mega Cities are urban locations as defined by Central Electricity Authority
- (typically with population more than 20 lakh)
- Other cities are urban locations that are not mega cities
- Rural areas are those governed by Gram Panchayats (village councils)
- Agricultural locations covered under ESMI are excluded from this analysis
- Analysis, except evening hours of supply, consider interruptions of more than 15 minutes.

